BFG Shutoff

Contractor
Approval
Contractor's P.O. No.
Representative

Outlet Options

Shutoff Valve Options

The Colt/Maxim series is a Backflow Preventer Shutoff valve designed for all your installation requirements. Typically, most backflow prevention manufacturers provide limited shutoff preventer valve options. Ames Fire & Waterworks is pleased to be the first company to offer a wide variety of shutoff valves to meet your installation requirements. From grooved butterfly valves, to valves equipped with 2" (51mm) operating nut and post indicator plate, the Ames Fire & Waterworks Colt/Maxim Series offers the greatest flexibility in design.



NOTICE

The information contained herein is not intended to replace the full product installation and safety information available or the experience of a trained product installer. You are required to thoroughly read all installation instructions and product safety information before beginning the installation of this product.

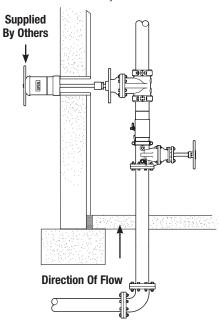


Installation Considerations

The installation should be installed with adequate clearance around the valve to allow for inspection, testing, and servicing. A 12" (305mm) minimum clearance is required between the lower portion of the assembly, and the floor or grade. The valve should be protected from freezing. Normal discharge and nuisance spitting are accommodated by the use of an Ames air gap fitting and a fabricated indirect waste line. Floor drains of the same size must be provided in case of excessive discharge. PIV gate valve available in 3"-10" (80-250mm) sizes.

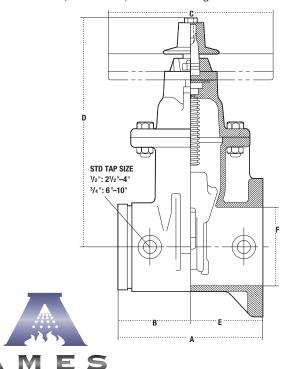
Wall Post

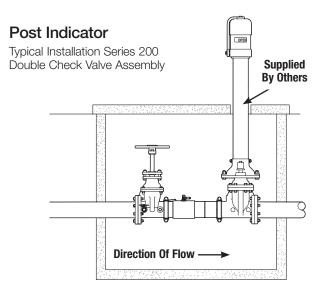
Typical Installation Series 200 Double Check Valve Assembly

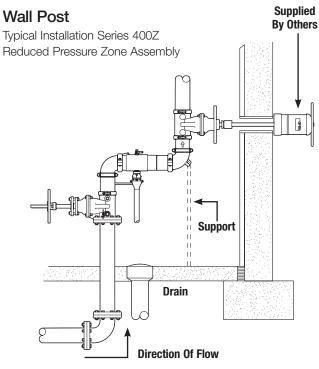


Dimensions

3"-10" (80-250mm) Groove x Flange







SIZE (DN) DIMENSIONS														
		А			В		С	D		Е	Е		F	
in	mm	in	mm	in	mm	in	mm	in	mm	in	mm	in	mm	
3	80	8	203	4	101	12	254	12 ³ /8	314	4	101	3	76	
4	100	9	229	41/2	114	12	254	143/4	375	41/2	114	41/4	108	
6	150	10 ¹ / ₂	267	5 ¹ / ₄	133	12	305	19	483	5 ¹ / ₄	133	61/4	159	
8	200	111/2	292	53/4	146	12	356	221/2	572	53/4	146	81/4	210	
10	250	13	330	61/2	165	12	305	26 ¹ / ₂	673	63/4	171	10 ¹ / ₄	260	

A WATTS Brand

USA: Backflow Tel: (978) 689-6066 • Fax: (978) 975-8350 • AmesFireWater.com

USA: Control Valves Tel: (713) 943-0688 • Fax: (713) 944-9445 • AmesFireWater.com

Canada: Tel: (905) 332-4090 • Fax: (905) 332-7068 • AmesFireWater.ca

Latin America: Tel: (52) 81-1001-8600 • AmesFireWater.com