

# **Model 760**

## **Dual Check Valve Assembly with Intermediate Atmospheric Vent**

#### **Application**

Designed for installation on boiler fill water lines to protect against both backsiphonage and backpressure of polluted water into the potable water supply. Assembly shall provide protection where a potential health hazard does not exist.

#### **Standards Compliance**

- CSA® Certified B64.3
- ASSE® Listed 1012
- · SAI Global Watermark (DRBS)



**Materials** 

Main valve body

Elastomers

Forged Brass

EPDM (FDA approved)

Buna Nitrile (FDA approved)

Stainless Steel, 300 Series

175 PSI

210°F

250°F

ANSI B1.20.1 ANSI B16.22

**Features** 

Springs

Sizes: 1/2", 3/4"

Maximum working water pressure Maximum working water temperature Emergency back pressure temperature

Threaded connections Copper connections

Internationally Manufactured



**Options** 

with FNPT (female) threaded union inlet

and outlet connection (standard)

 $\Box$  C with FC (female) copper sweat union

inlet and outlet connection

☐ DRBS with dezincification resistant brass,

unthreaded vent and British straight

thread tailpieces

□ Accessories

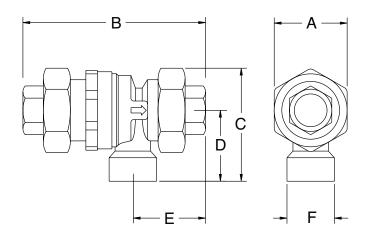
□ 80CI Fast fill regulator

 $\square$  HXT Hydronic Expansion Tank

☐ TP1100A - Temperature and pressure relief valve

□ P1000AXL -Pressure relief valve

- Combination 80CI and 760 □ 876CI

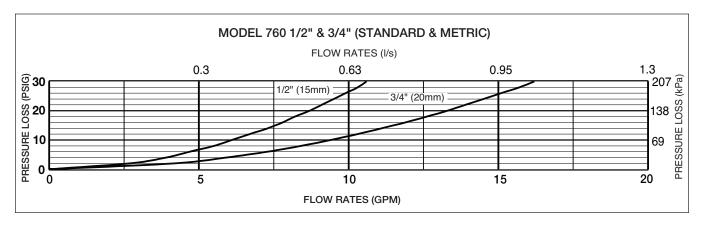


## Dimensions & Weights (do not include pkg.)

MODEL SIZE		DIMENSIONS (approximate)												WEIGHT	
		Α		В		С		D		Е		_	WEIGHT		
in.	mm	in.	mm	in.	mm	in.	mm	in.	mm	in.	mm	Г	lbs.	kg	
1/2	10	1 7/8	48	4 1/8	105	2 1/2	64	1 9/16	40	1 11/16	43	1/2" FNPT	1.3	0.6	
3/4	15	1 7/8	48	4 1/8	105	2 1/2	64	1 9/16	40	1 11/16	43	1/2" FNPT	1.3	0.6	

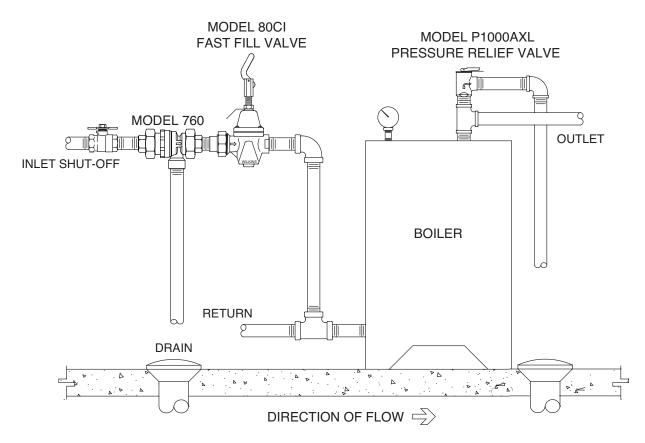
www.zurn.com

Rev. E Date: 12/19 Document No. BF-760 Product No. Model BF-760



#### **Typical Installation**

Under certain conditions, the Model 760 <u>will</u> spill water from the vent port. <u>WARNING: Provisions must be made to collect this spillage through an air gap or other means.</u> The vent port should never be directly piped into a drainage ditch, sewer or pump. Under no circumstances should the vent port or drain line be plugged. Local codes shall govern installation requirements. To be installed in accordance with the manufacturers' installation instructions and the latest edition of the Uniform Plumbing Code. The installation shall be made so that no part of the unit can be submerged.



TYPICAL INSTALLATION

### **Specifications**

The Dual Check Valve Assembly with Intermediate Atmospheric Vent shall be supplied with two matching union tailpiece assemblies. The main body shall be forged brass and the springs shall be stainless steel (300 series). The Dual Check Valve Assembly with Intermediate Atmospheric Vent shall be a ZURN WILKINS Model 760.