

# **Model 420XL**

# Pressure Vacuum Breaker Assembly with Integral Anti-Freeze Relief Valve

### **Application**

Ideal for use where Lead-Free\* valves are required. Designed for installation on potable water lines to protect against backsiphonage of contaminated water into the potable water supply. Supplied with an integral anti-freeze relief valve to reduce the risk of valve damage under intermittent, non-seasonal freezing conditions. Designed for use under continuous pressure. Assembly shall provide protection where a potential health hazard exists.

# **Standards Compliance**

- ☐ ASSE® Listed 1020
- ☐ IAPMO® Listed
- □ CSA® Certified
- ☐ Approved by the Foundation for Cross Connection
- Control and Hydraulic Research at the University of Southern California
- ☐ Certified to NSF/ANSI 372\* by IAPMO R&T \*(0.25% MAX. WEIGHTED AVERAGE LEAD CONTENT)

### **Materials**

Main valve body Low Lead Cast Bronze

ASTM B 584

Elastomers Silicone (FDA Approved)

Buna Nitrile (NSF Listed)

Polypropylene (FDA Approved) Polymers

Delrin™ (NSF Listed) NoryI™ (NSF Listed)

**Springs** Stainless Steel, 300 Series





LEAD FREE



#### **Features**

Sizes: 3/4", 1"

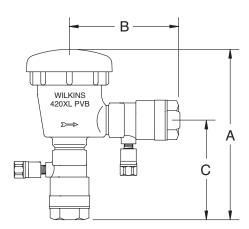
Maximum working water pressure 175 PSI Maximum working water temperature 140°F Hydrostatic test pressure 350 PSI Threaded connections ANSI B1.20.1

Integral anti-freeze relief valve

Replaceable thermoplastic modular cartridge

# **Accessories**

- ☐ Repair kit (complete)
- Repair kit (rubber only)
- Repair kit (freeze kit)
- Water hammer arrester (Model 1260XL)



# Dimensions & Weights (do not include pkg.)

MODEL SIZE		DIMENSIONS (approximate)							
		Α		В		С		WEIGHT	
in.	mm	in.	mm	in.	mm	in.	mm	lbs.	kg
3/4	20	6 3/4	172	4 1/4	108	3 13/16	97	4	1.8
1	25	7 15/16	202	4 15/16	125	4 1/2	114	5	2.3

Zurn Industries, LLC | Wilkins

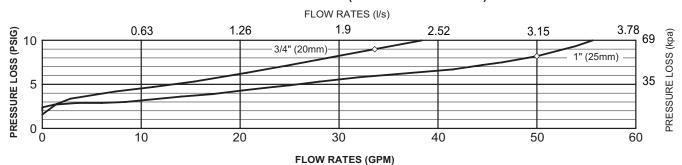
1747 Commerce Way, Paso Robles, CA U.S.A. 93446 Ph. 855-663-9876, Fax 805-238-5766

In Canada | Zurn Industries Limited

7900 Goreway Drive, Unit 10, Brampton, Ontario L6T 5W6, 877-892-5216 www.zurn.com

Date: 12/19 Document No. BF-420XL Product No. Model 420XL

# MODEL 420XL 3/4" & 1" (STANDARD & METRIC)

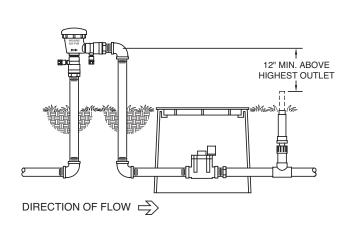


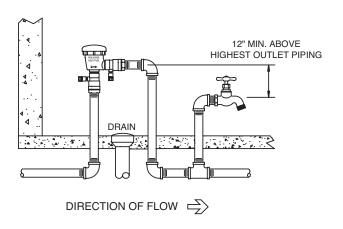
♦ Rated Flow (Established by approval agencies)

#### **Typical Installation**

Local codes shall govern installation requirements. Unless otherwise specified, the assembly shall be installed in accordance with the manufacturers' instructions and the latest edition of the Uniform Plumbing Code. The assembly shall be mounted at a minimum of 12" (305mm) above the highest piping or outlet downstream of the device. Install with adequate drain and sufficient side clearance for testing and maintenance. The installation shall be made so that no part of the unit can be submerged. A pressure vacuum breaker cannot be installed where back-pressure could occur or where spillage of water from vent could cause damage.

Capacity thru Schedule 40 Pipe									
Pipe size	5 ft/sec	7.5 ft/sec	10 ft/sec	15 ft/sec					
1/8"	1	1	2	3					
1/4"	2	2 3		5					
3/8"	3	4	6	9					
1/2	5	7	9	14					
3/4"	8	12	17	25					
1"	13	20	27	40					
1 1/4"	23	35	47	70					
1 1/2" 32		48	63	95					
2" 52		78	105	167					





**OUTDOOR INSTALLATION** 

INDOOR INSTALLATION

### **Specifications**

The Pressure Vacuum Breaker shall be certified to NSF/ANSI 372, ASSE® Listed 1020, and supplied with full port ball valves. The main body shall be low lead bronze (ASTM B 584), the loaded-air inlet shall use a silicone elastomer spring and seat disc. The assembly shall include an integral relief valve. The entire assembly shall be accessible for maintenance and testing without removing the device from the line. The Pressure Vacuum Breaker shall be a ZURN WILKINS Model 420XL.